

GLOBAL ECONOMICS LATAM DAILY

April 28, 2021

Latam Daily: Chile Pension Update; Colombia Forecasts; Surprise Mexico Trade Deficit

- Chile: Constitutional Court refused to accept government's petition against third round of pension asset withdrawals
- Colombia: Citi survey showed analysts keep raising their GDP forecasts, but policy rates expected to remain stable
- Mexico: Surprise trade deficit in March

CHILE: CONSTITUTIONAL COURT REFUSED TO ACCEPT GOVERNMENT'S PETITION AGAINST THIRD ROUND OF PENSION ASSET WITHDRAWALS

On Tuesday, April 27, the Constitutional Court rejected the week-old request from President Piñera's Government to hear a challenge against the third round of pension-fund asset withdrawals approved by Congress. The Court's final count was 7–3 against studying the request; the Constitutional Court's President, María Luisa Brahm, voted in favour of considering the petition.

After this setback, President Piñera decided to enact the original thirdwithdrawal bill approved by Congress last week. It has been estimated by the pension funds regulator that a third round of withdrawals would lead to disinvestment of around USD 19 bn in assets

Pres. Piñera also indicated that in the coming days he would remove from Congress' docket the government's alternative third-withdrawal bill that his administration unveiled on Monday, April 26. It had sought to modify the approach to the withdrawals by including, amongst other things, a bonus payment for those citizens whose pension funds assets have already been drained, a tax requirement for high-income earners who withdraw assets, and a refunding mechanism through public and employer contributions.

After the Constitutional Court's announcement, Chile's main equity index, the S&P IPSA, fell more than 2%, which reflected investors' greater sense of political uncertainty ahead of the May 15/16 elections. We expect to see some additional short-run adjustments in the local stock market, some upward pressure on interest rates, and further appreciation of the peso, conditional on the evolution of copper prices.

—Jorge Selaive

COLOMBIA: CITI SURVEY SHOWED ANALYSTS KEEP RAISING THEIR GDP FORECASTS, BUT POLICY RATES EXPECTED TO REMAIN STABLE

April's Citi Survey, which BanRep uses as one of its measures of expectations for inflation, the monetary policy rate, growth, and exchange rates, came out on Tuesday, April 27. Key points included:

• **Growth forecasts improved.** In 2021, GDP recovery is expected to hit a pace of 4.99% y/y, higher than the previous survey's 4.87% y/y consensus, while in 2022 and 2023, economic growth is expected at 3.58% y/y and 3.44% y/y, respectively.

CONTACTS

Brett House, VP & Deputy Chief Economist

416.863.7463

Scotiabank Economics

brett.house@scotiabank.com

Guillermo Arbe

51.1.211.6052 (Peru)

Scotiabank Peru

guillermo.arbe@scotiabank.com.pe

Sergio Olarte

57.1.745.6300 (Colombia)

Scotiabank Colombia

sergio.olarte@scotiabankcolpatria.com

Jorge Selaive

56.2.2619.5435 (Chile)

Scotiabank Chile

jorge.selaive@scotiabank.cl

Eduardo Suárez

52.55.9179.5174 (Mexico)

Scotiabank Mexico

esuarezm@scotiabank.com.mx

TODAY'S CONTRIBUTORS:

Jackeline Piraján

57.1.745.6300 (Colombia)

Scotiabank Colombia

jackeline.pirajan@scotiabankcolpatria.com

Miguel Saldaña

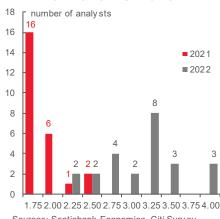
52.55.5123.0000 Ext. 36760 (Mexico)

Scotiabank Mexico

msaldanab@scotiabank.com.mx

Chart 1

Colombia: Repo Rate Expectations for End-2021 & End-2022



Sources: Scotiabank Economics, Citi Survey.





- Inflation expectations for 2021 increased slightly, but remained anchored for 2022. April's inflation rates are, on average, projected to be 0.33% m/m and 1.68% y/y; we anticipate 0.29% m/m and 1.64% y/y on the back of positive contributions from foodstuffs, gasoline, education and utility prices, partially offset by other prices impacted by the new lockdowns. For December 2021, the survey's average inflation projection is 2.81% y/y, slightly higher than the previous survey (2.72% y/y); it is worth noting that 52% of analysts see a risk of inflation closing above the 3% target. Having said that, by December 2022, inflation is expected to hit 3.07% y/y, slightly above the central bank's target.
- Market consensus pointed to rate stability. All analysts surveyed thought the monetary policy rate would remain at 1.75% in the April 30 BanRep Board meeting; for the remainder of 2021, analysts' projections are dispersed between stability and 75 bps of hikes, although 16 out of 25 economists surveyed expected rates to remain unchanged in 2021. In 2022, the average policy rate forecast is 3.00%, although half of the respondents looked forward to an even higher policy rate by the end of next year (chart 1).
- The USDCOP forecasts anticipated a slight appreciation in the currency through December 2021. On average, respondents expected a level of USDCOP 3,507 by the end of 2021 (previous survey: 3,486) and USDCOP 3,467 in 2022.

-Sergio Olarte & Jackeline Piraján

MEXICO: SURPRISE TRADE DEFICIT IN MARCH

According to INEGI data <u>released</u> on April 27, Mexico's March recorded a surprise trade deficit of USD -3.0 bn versus the USD 3.4 bn surplus in the Bloomberg consensus (chart 2). The move into deficit from February's USD 2.7 bn trade surplus was driven by a surge in imports (31.4% y/y), which hit their highest year-on-year growth rate since August 2010 (36.5% y/y). March's boost in imports was a good sign that domestic demand is starting to revive after lagging external demand for much of the pandemic. In contrast, exports rose at a more leisurely 12.2% y/y.

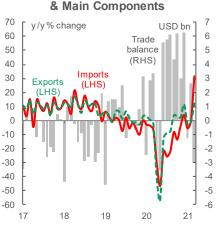
By components, intermediate-good imports led the way, with a 33.8% y/y rise, followed by capital-good imports, with a 31.1% y/y increase; consumer-good imports lagged somewhat with a 16.2% y/y gain, which pointed to the recovery in domestic demand being at least partially linked to manufacturing. Export growth was driven by a 70.8% y/y upturn in oil exports and a 10.2% y/y rise in the non-oil component. In this last component, manufactures moved up from -2.7% y/y in February to 9.9% y/y as climate conditions normalized in the US and energy supply became more stable, which boosted economic activity. The auto sector remained affected by supply-side disruptions related to chip shortages, but its output gap compared with last year improved from -10.0% y/y in February to -5.2% y/y.

Mexico's 12-month rolling trade surplus came down from January's two-decade high of USD 35.7 bn to USD 29.2 bn in March (chart 3). Even after this retreat, the moving one-year trade surplus remains about three-times larger than March 2020's USD 10.9 bn, a testament to how much both domestic demand and the oil sector remain dampened. Both the non-oil and oil trade balances in March edged Mexico back from its record annual overall surplus in January.

On a monthly basis, imports rebounded with growth of 18.4% m/m sa versus 2.70% m/m sa in February, while exports turned from -3.15% m/m sa to 4.30% m/m sa. Under this lens, March's figures reflected recoveries in both the domestic and foreign markets, but with signs of a possible change in dynamics between imports and exports. The March trade data lend some support to our expectations of stronger domestic activity in the coming months. Looking forward, however, the outlook remains uncertain, as pandemic and vaccination efforts are still unpredictable, both in Mexico and its main trading partners.

-Miguel Saldaña

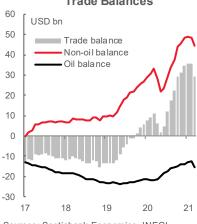
Chart 2 Mexico: Trade Balance



Sources: Scotiabank Economics, INEGI.

Chart 3

Mexico: 12-Month Major Trade Balances



Sources: Scotiabank Economics, INEGI.



GLOBAL ECONOMICS LATAM DAILY

April 28, 2021

This report has been prepared by Scotiabank Economics as a resource for the clients of Scotiabank. Opinions, estimates and projections contained herein are our own as of the date hereof and are subject to change without notice. The information and opinions contained herein have been compiled or arrived at from sources believed reliable but no representation or warranty, express or implied, is made as to their accuracy or completeness. Neither Scotiabank nor any of its officers, directors, partners, employees or affiliates accepts any liability whatsoever for any direct or consequential loss arising from any use of this report or its contents.

These reports are provided to you for informational purposes only. This report is not, and is not constructed as, an offer to sell or solicitation of any offer to buy any financial instrument, nor shall this report be construed as an opinion as to whether you should enter into any swap or trading strategy involving a swap or any other transaction. The information contained in this report is not intended to be, and does not constitute, a recommendation of a swap or trading strategy involving a swap within the meaning of U.S. Commodity Futures Trading Commission Regulation 23.434 and Appendix A thereto. This material is not intended to be individually tailored to your needs or characteristics and should not be viewed as a "call to action" or suggestion that you enter into a swap or trading strategy involving a swap or any other transaction. Scotiabank may engage in transactions in a manner inconsistent with the views discussed this report and may have positions, or be in the process of acquiring or disposing of positions, referred to in this report.

Scotiabank, its affiliates and any of their respective officers, directors and employees may from time to time take positions in currencies, act as managers, co-managers or underwriters of a public offering or act as principals or agents, deal in, own or act as market makers or advisors, brokers or commercial and/or investment bankers in relation to securities or related derivatives. As a result of these actions, Scotiabank may receive remuneration. All Scotiabank products and services are subject to the terms of applicable agreements and local regulations. Officers, directors and employees of Scotiabank and its affiliates may serve as directors of corporations.

Any securities discussed in this report may not be suitable for all investors. Scotiabank recommends that investors independently evaluate any issuer and security discussed in this report, and consult with any advisors they deem necessary prior to making any investment.

This report and all information, opinions and conclusions contained in it are protected by copyright. This information may not be reproduced without the prior express written consent of Scotiabank.

™ Trademark of The Bank of Nova Scotia. Used under license, where applicable.

Scotiabank, together with "Global Banking and Markets", is a marketing name for the global corporate and investment banking and capital markets businesses of The Bank of Nova Scotia and certain of its affiliates in the countries where they operate, including; Scotiabank Europe plc; Scotiabank (Ireland) Designated Activity Company; Scotiabank Inverlat S.A., Institución de Banca Múltiple, Grupo Financiero Scotiabank Inverlat, Scotia Inverlat Casa de Bolsa, S.A. de C.V., Grupo Financiero Scotiabank Inverlat, Scotia Inverlat Derivados S.A. de C.V. – all members of the Scotiabank group and authorized users of the Scotiabank mark. The Bank of Nova Scotia is incorporated in Canada with limited liability and is authorised and regulated by the Office of the Superintendent of Financial Institutions Canada. The Bank of Nova Scotia is authorized by the UK Prudential Regulation Authority and limited regulation by the UK Prudential Regulation Authority. Details about the extent of The Bank of Nova Scotia's regulation by the UK Prudential Regulation Authority and regulated by the UK Financial Conduct Authority and the UK Prudential Regulation Authority.

Scotiabank Inverlat, S.A., Scotia Inverlat Casa de Bolsa, S.A. de C.V., Grupo Financiero Scotiabank Inverlat, and Scotia Inverlat Derivados, S.A. de C.V., are each authorized and regulated by the Mexican financial authorities.

Not all products and services are offered in all jurisdictions. Services described are available in jurisdictions where permitted by law.